



Dream. Explore. Discover.

Dream of a place where street noise fades, and all you hear is the crackling of a bonfire. Where the concrete jungle is replaced by an actual forest and beautiful waters. And the only thing scheduled on your calendar is relaxation.

Northlander can help you explore wherever those dreams may take you. With Northlander, you are choosing experts in the industry, featuring quality craftsmanship since 1964. With over 50 floorplans and 5 designer décor packages – all with options for customization – let us help you discover where the ordinary is left behind and the extraordinary surrounds you!





06

ESCAPE ALL SEASON

Enjoying all four Canadian seasons is at the forefront of Northlander's Escape All Season. Designed to allow you to appreciate the great outdoors while enjoying indoor comforts suited to your lifestyle.



20

ESCAPE

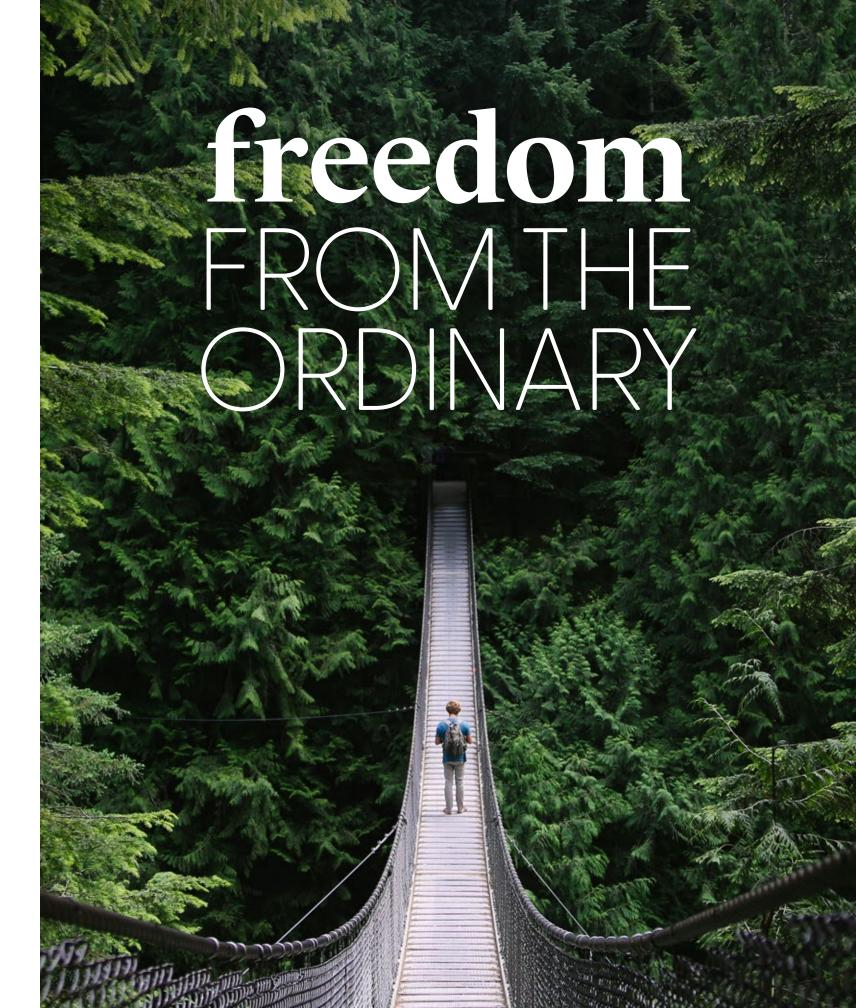
Northlander's Escape Series allows you to explore more than ever. With brand new floorplans to choose from, you'll be sure to find your ultimate getaway.




36

REFLECTION

Reflect on all the possibilities with Northlander's Reflection Series. Featuring multiple bedroom configurations - offering enough room for the whole family.







—— NORTHLANDER INDUSTRIES 2023 / 2024









 $\mathbf{3}$

ESCAPE ALL SEASON FEATURES ———







MODERN & BOLD

Transform your living room into a modern oasis with this bold and beautiful open concept living room and kitchen area. Featuring matte black fixtures, trendy furnishings and the Smoked Century Décor Package. Custom-made drapes add an unexpected softness to the bold contrasting fabrics that complement the fixtures making this feel like a unified space.

EFFORTLESS BALANCE

There is no better way to add a layer of luxury to a living room than a fireplace. This 74" electric fireplace is surrounded by shiplap, tall cabinetry for added storage and windows that offer clean lines and simplicity for today's modern living.

"UNIQUELY YOURS"

The Escape All Season features 16 floorplans to meet a range of lifestyles. At Northlander, we understand that every family has unique needs and we are happy to customize - starting with the floorplan.

LAUNDRY GOALS

Laundry may be the last thing on your mind while on vacation, but with the compact yet functional laundry room in the Escape All Season, you'll have the perfect spot to stay organized and on top of your to-do's.

LIVING IN WARMTH & COMFORT

Enjoy year-round vacationing at its best with the Escape All Season. Enjoy climate controlled comfort whether you're watching the snow fall and sipping on your morning coffee in January or staying cool on those hot August nights.

11

ESCAPE ALL SEASON FLOORPLANS ——— — NORTHLANDER INDUSTRIES 2023 / 2024



ANCONA

23-4920-2 | 42' x 12'

2 bedroom

La 1bathroom

515 sq. ft.



AJAX

23-4998-2 | 42' x 12'

2 bedroom

La 1bathroom

504 sq. ft.



ATLANTA

21-4999-2 | 43' x 12'

2 bedroom

La 1bathroom

537 sq. ft.



ARLINGTON

23-5083-2 | 44' x 12' Addition 20' x 12'

2 bedroom

La 1bathroom

528 sq. ft.

+ Addition 240 sq. ft.



AKRON

23-5156-2 | 42' x 12' Addition 42' x 12'

2 bedroom

2 bathroom

504 sq. ft.

+ Addition 504 sq. ft.



ANTWERP

23-5113-2 | 42' x 12' Addition 42' x 12'

2 bedroom

2 bathroom

504 sq. ft.

+ Addition 453 sq. ft.



ARKLOW

23-5142-2 | 45' x 12' Addition 48' x 12'

2 bedroom

2 bathroom

540 sq. ft.

+ Addition 420 sq. ft.

---- NORTHLANDER INDUSTRIES 2023 / 2024



AURORA

23-5082-2 | 38' x 12' Addition 38' x 12'

2 bedroom

2 bathroom

456 sq. ft.

+ Addition 456 sq. ft.



ANDOVER

23-4901-2 | 42' x 12' Addition 42' x 12'

2 bedroom

2 bathroom

504 sq. ft.

+ Addition 457 sq. ft.



ASHBURY

23-5080-2 | 45' x 12' Addition 41' x 12'

2 bedroom

2 bathroom

540 sq. ft.

+ Addition 468 sq. ft.



ABERDEEN

23-4746-2 | 45' x 12' Addition 45' x 12'

2 bedroom

2 bathroom

540 sq. ft.

+ Addition 531 sq. ft.



AMARILLO

23-4959-2 | 45' x 12' Addition 45' x 12'

2 bedroom

2 bathroom

529 sq. ft.

+ Addition 444 sq. ft.



ALGOMA

23-5081-2 | 45' x 12' Addition 27' x 12'

2 bedroom

2 bathroom

540 sq. ft.

+ Addition 324 sq. ft.

ESCAPE ALL SEASON FLOORPLANS NORTHLANDER INDUSTRIES 2023 / 2024



ACADIA

23-4855-3 | 42' x 12' Addition 42' x 12'

3 bedroom

2 bathroom

533 sq. ft.

+ Addition 438 sq. ft.

OPT 10FT COVERED PORCH 00 OPT 10FT COVERED PORCH

OFTONAL EXISCO FOOF MT

ADDISON

23-5084-2 | 39' x 13'-9" Addition 39' x 12'

2 bedroom

2 bathroom

536 sq. ft.

+ Addition 418 sq. ft.

23-4918-2 | 42' x 12' Addition 46' x 12'

2 bedroom

ANAHIEM

2 bathroom

504 sa. ft.

+ Addition 510 sq. ft.

ESCAPE ALL SEASON

SPECIFICATIONS

FRAMES AND FLOORS

- · Heavy-duty steel frame undercarriage with detachable hitch
- · Seamless reinforced fibremesh sealtite underbelly between chassis and floor
- · 2" x 8" floor joists on 16" centers
- · 5/8" Dri Deck tongue-and-groove subflooring glued and screw-nailed to floor joist
- · Heat ducts within insulated floor cavity with 4" x 10" registers
- · 1/2" main gas line with outlet at back end

SIDEWALLS

- · 2" x 4" wall studs on 16" centers (Single Wide and Unit with Dormered Addition)
- · 2" x 6" wall studs on 16" centers (Double Wide Floorplans)
- · 90" high sidewalls with unique belt-rail structural stiffeners
- · 6-mil. poly vapour barrier
- · 1/4" exterior sheathing
- · Pre-finished vinyl interior wallboard
- · Tyvek exterior building wrap
- · Horizontal exterior vinyl siding

ROOF AND CEILING

- · 4/12 roof pitch with overhands on single wide units
- · 3.5/12 roof pitch with overhands on double wide units
- Pre-engineered roof trusses on 16" centers (88 lbs. per sq. ft. ground snow load)
- · 7/16" roof sheathing
- 6-mil. poly vapour barrier
- · Ice and water shield protection at the eave
- · Self-sealing fibreglass asphalt architectural shingles (limited lifetime warranty)
- · Vented attic space to eliminate moisture and heat build-up
- · Continuous vinyl vented soffit and fascia
- · Pre-textured drywall ceiling panel

PLUMBING

- · Heatlink cross-linked polyethylene water lines and fittings
- · 16-gallon propane gas/electric direct spark ignition (DSI) fast-recovery water heater
- · Water heater by-pass
- · 4.8-litre ultra-low-flush water-saver toilet with insulated tank

- · Designer vanity with a porcelain sink
- Deluxe built-in medicine cabinet with mirror and open shelf
- Deluxe one-piece fibreglass tub/shower combination with a curved rod and colour coordinating tub drapery panel
- Deluxe one-piece Shower with glass doors in Bath #2
- Chrome high-arch single lever kitchen faucet with pull-out spray
- Chrome dual lever vanity faucet
- · Chrome towel bar and tissue holder
- · Double compartment 8" deep stainless

ELECTRICAL AND HEATING

- · 24-circuit 30-amp hydro panel with 30' plug-in cord
- · 120-volt heat tape junction box at water
- Electric smoke/CO2 detector
- · Safe-T-Alert gas alarm
- · Decora-style light switches and receptacles
- · Wired and prepared for basement air conditionina
- 50-cfm bathroom exhaust fan
- Interior GFCI-protected receptacle in bathroom and kitchen
- · 2 Exterior GFCI-protected receptacles
- · Exterior coach light at all doors
- · 56,000 BTU forced air propane furnace with electronic ignition and wall thermostat
- · Fresh air inlet to furnace
- White LED residential interior light fixtures & recessed LED pot lights in kitchen, living room & bathroom
- Pendant lights over island and chandelier over Dining Table where applicable
- TV access box in master bedroom and living room
- USB Receptacle in Kitchen and Bedroom 1

WINDOWS AND DOORS

- · White vinyl Northstar Thermopane singlehung (tilt to clean) windows with low 'E' glass, 3 1/2" brickmold and removable screens
- 32"x 80" pre-finished white maintenance free insulated residential exterior door with large window, and heavy duty aluminium selfstoring storm door
- White vinyl Northstar Thermopane patio door with low "E" glass, screen and no grills

 Pentagon or trapezoid Thermopane window with low "E" on front end where floorplan permits

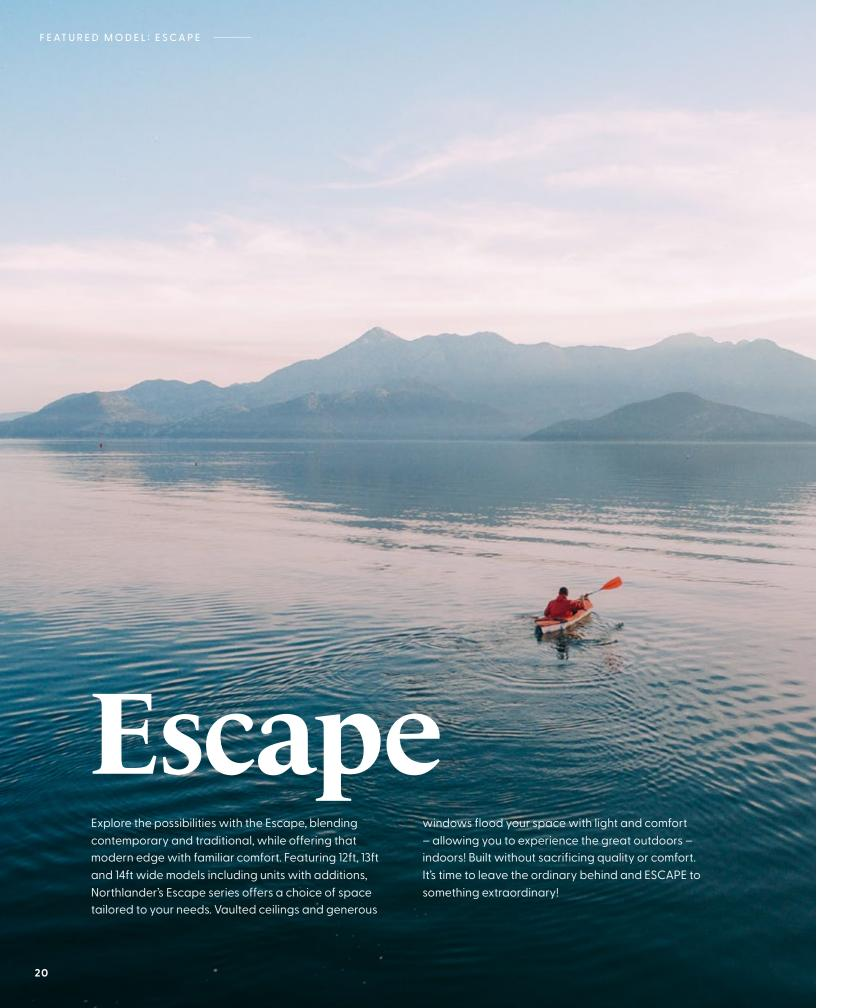
INSULATION

- · Ceilings: R-32 Owens Corning pink fibreglass batt insulation (Single Wide and Units with Dormered Addition)
- Ceilings: R-40 Owens Corning pink fibreglass batt insulation in ceiling (Double Wide Floorplans)
- 2x4 Walls: R-12 Owens Corning pink fibreglass batt insulation
- · 2x6 Walls: R-20 Owens Corning pink fibreglass batt insulation
- Floors: R-24 Owens Corning pink fibreglass batt insulation


INTERIOR DÉCOR FINISH

- · Eurobox style cabinetry with adjustable shelves, decorative crown moulding and toe kick on all kitchen cabinets
- · Thermofoil shaker style cabinet doors with concealed hinges
- · Large entertainment cabinet wall unit with space for an optional electric fireplace
- Premium laminate kitchen counter with laminate front edging · Flex-tile decorative backsplash in kitchen
- and bathrooms Roller glide-out metal drawer box
- hardware Durable maintenance friendly woodgrain
- patterned vinyl flooring throughout
- · White 2-panel interior doors with satin stainless lever door hardware
- · Nightstands in master bedroom
- Storage in Master Bedroom
- · Overhead cabinets above bed in master bedroom in single wides
- · Storage in second and third bedrooms
- · Large wardrobe closet or walk-in closet in master bedroom
- · Ceiling crown mouldings throughout with casing on windows and doors
- Custom designer drapery valances on removable rods Bunk matt covers in second and third
- bedrooms · Drapery panels at patio door












—— NORTHLANDER INDUSTRIES 2023 / 2024









ESCAPE FEATURES ———







LIT FROM ABOVE

Northlander's Escape Series offers ample solutions for lighting. Included in every model is recessed lighting in the kitchen and bath, LED fixtures throughout and modern pendants above your island or peninsula. A custom overhead with built-in lighting in the kitchen is both tasteful in design and very functional. Upgrade to matte black fixtures throughout to add a daring and bold contrast to your cottage design.

ADD A SPLASH

Spacious and bold – this two-toned kitchen showcases Northlander's quality and craftsmanship. Eurobox cabinetry and Shaker doors are paired with sleek Matte Black hardware and fixtures to create this one-of-a-kind look! In addition this functional kitchen is upgraded with a mesmerizing backsplash that truly sets this space above the rest.

DINING WITH A VIEW

Whether you are gathered around the island or relaxing in the living room, Northlander's Escape Series allows you to enjoy your time with a view. This Escape floorplan provides ample windows and expansive Transom Rooflines featuring ceiling beams that allows the natural light to flood your open concept space...bringing the outdoors-in!

360 DEGREES OF DESIGN

Offering 5 new décor packages, 3 new flooring options and countless upgrades the Escape Series allows for a full 360° of customization. Northlander takes pride in their teams ability to help create the cottage of your dreams.

ESCAPE FLOORPLANS ——— NORTHLANDER INDUSTRIES 2023 / 2024



EMERSON

23-5052-1 | 38' x 12'

1bedroom

1bathroom

456 sq. ft.



ELKHART

23-4844-2 | 38' x 12'

2 bedroom

La lbathroom

456 sq. ft.



ELMIRA

23-4726-2 | 40' x 12'

2 bedroom

La 1bathroom

485 sq. ft.



EMERALD

23-4969-2 | 40' x 12'

2 bedroom

La 1bathroom

480 sq. ft.



EVERLY

23-5141-2 | 40 x 12'

2 bedroom

1bathroom

485 sq. ft.



ESSEX

23-4725-2 | 42' x 12'

2 bedroom

La 1bathroom

504 sq. ft.



EZRA

23-4979-2 | 43' x 12'

2 bedroom

La lbathroom

538 sq. ft.



EDEE

23-4893-2 | 44'-8" x 12'

2 bedroom

1bathroom

540 sq. ft.



ELMUR

23-5058-3 | 42'-11" x 12'

3 bedroom

La 1bathroom

540 sq. ft.



ERWIN

23-5030-2 | 42'-8" x 12'

2 bedroom

La 1bathroom

540 sq. ft.

Optional Bedroom 3 Layout

*Bedroom 2 Layout in place of Office



ELORA

23-5062-2 | 42' x 13'

2 bedroom

La 1bathroom

538 sq. ft.



ERIE

23-4963-2 | 42' x 13'

2 bedroom

La 1bathroom

540 sq. ft.



ENNIS

23-5124-2 | 36' x 13'-9"

2 bedroom

1bathroom

495 sq. ft.



EXHIBITION

23-4720-3 | 39'-3" x 13'-9"

3 bedroom

1bathroom

540 sq. ft.



EMBER

23-5148-1 | 40'-6" x 13'-9"

1bedroom

La 1bathroom

539 sq. ft.



ELKINS

23-5123-2 | 39'-9" x 13'-9"

2 bedroom

1bathroom

538 sq. ft.

ESCAPE FLOORPLANS ——— — NORTHLANDER INDUSTRIES 2023 / 2024



ECHO

23-5072-2 | 37' x 12' Addition 16' x 12'

2 bedroom

La 1bathroom

444 sq. ft.

+ Addition 192 sq. ft.

LIVING ROOM BEDRM 1

ELLE

23-4888-2 | 28' x 13'-9" Addition 24' x 13'-9"

2 bedroom

La lbathroom

390 sq. ft.

+ Addition 330 sq. ft.



EVORA

23-5140-2 | 40' x 10' Addition 40' x 10'

2 bedroom

2 bathroom

400 sq. ft.

+ Addition 392 sq. ft.



EDINBURGH

23-4958-3 | 40' x 12' Addition 20' x 12'

3 bedroom

2 bathroom

480 sq. ft.

+ Addition 240 sq. ft.



ETOBICOKE

23-4850-2 | 40' x 12' Addition 20' x 12'

2 bedroom

2 bathroom

480 sq. ft.

+ Addition 240 sq. ft.

LIVING ROOM

2 bedroom 2 bathroom

480 sq. ft.

ELKO

+ Addition 312 sq. ft.

23-5125-2 | 40' x 12'

Addition 38' x 12'

31

DINING ROOM 12FT COVERED PORCH

BEDRM

——— NORTHLANDER INDUSTRIES 2023 / 2024



EASTMAN

23-5154-3 | 40' x 12' Addition 38' x 12'

3 bedroom

2 bathroom

480 sa. ft.

Addition 456 sq. ft.

BEDRM 1 BET 1 BET 2 BET 2 BET 3 BET 3 BET 3 BET 4 BET 3 BET 4 BET 5 BET 4 BET 4

EXTON

23-4960-2 | 45' x 12' Addition 20' x 12'

2 bedroom

2 bathroom

540 sq. ft.

+ Addition 240 sa. ft.



EDISON

23-4849-3 | 39' x 13'-9" Addition 18' x 12'

3 bedroom

2 bathroom

■ 536 sq. ft.

Addition 216 sq. ft.

ESCAPE SPECIFICATIONS

FRAMES AND FLOORS

- Heavy-duty steel frame undercarriage with detachable hitch
- Seamless reinforced fibremesh sealtite underbelly between and floor
- · 2" x 6" floor joists on 16" centers
- 5/8" Dri Deck tongue-and-groove subflooring glued and screw-nailed to floor joist
- Heat ducts within insulated floor cavity with 4" x 10" registers
- · 1/2" main gas line with outlet at back end

SIDEWALLS

- · 2" x 3" wall studs on 16" centers
- 90" high sidewalls with unique belt-rail structural stiffeners
- · Pre-finished vinyl interior wallboard
- Tyvek exterior building wrap
- · Horizontal exterior vinvl sidina
- 12" decorative exterior window shutters on front and door side

ROOF AND CEILING

- 4/12 roof pitch with overhangs on single wide units
- 3.5/12 roof pitch with overhangs on double wide units
- Transom Raised Roof standard in Single Wide and & units with Dormered Addition.
 Optional on Double Wide Floorplans
- Pre-engineered roof trusses on 16" centers (88 lbs. per sq. ft. ground snow load)
- · 7/16" roof sheathing
- · Ice and water shield protection at the eave
- Self-sealing fibreglass asphalt architectural shingles (limited lifetime warranty)
- Vented attic space to eliminate moisture and heat build-up
- Continuous vinyl vented soffit and aluminium fascia
- Expansive vaulted ceiling
- · Pre-textured drywall ceiling panel

PLUMBING

- Heatlink cross-linked polyethylene water lines and fittings
- 16-gallon propane gas/electric direct spark ignition (DSI) fast-recovery water heater
- · Water heater by-pass

- 4.8-litre ultra-low-flush water-saver toilet with insulated tank
- Designer vanity with a porcelain sink and laminate countertop
- Deluxe built-in medicine cabinet with mirror and open shelf
- Deluxe one-piece fibreglass tub/shower combination with a curved rod and colour coordinating tub drapery panel
- · Chrome high-arch single lever kitchen faucet with pull-out spray
- · Chrome dual lever vanity faucet
- · Chrome towel bar and tissue holder
- Double compartment 8" deep stainless steel kitchen sink

ELECTRICAL AND HEATING

- 24-circuit 30-amp hydro panel with 30' plug-in cord
- · Electric smoke/CO2 detector
- · Safe-T-Alert gas alarm
- Decora-style light switches and receptacles
- Wired and prepared for basement air conditioning
- 50 cfm bathroom exhaust fan
- Interior GFCI-protected receptacle in bathroom and kitchen
- · 2 Exterior GFCI-protected receptacles
- · Exterior coach light at patio door
- 40,000 BTU forced air propane furnace with in-floor ducting, electronic ignition and wall thermostat
- 56,000 BTU forced air propane furnace with electronic ignition and wall thermostat in some floorplans.
- White LED residential interior light fixtures & recessed LED pot lights in kitchen & bath
- Pendant lights over island where applicable
- TV access box in master bedroom and living room
- · USB Receptacle in Kitchen

WINDOWS AND DOORS

- · White vinyl Thermopane single-hung (tilt to clean) windows with removable screens
- 32"x 80" pre-finished white maintenance free insulated residential exterior door with large window, and heavy-duty aluminum selfstoring storm door
- · White Thermopane patio door with screen

 Pentagon or Trapezoid Thermopane window on front end where floorplan permits

INSULATION

- Ceilings: R-12 Owens Corning pink fibreglass batt insulation
- Walls: R-8 Owens Corning pink fibreglass batt insulation
- Floors: R-12 Owens Corning pink fibreglass batt insulation

INTERIOR DÉCOR FINISH

- Eurobox style cabinetry with adjustable shelves, decorative crown moulding and toe kick on all kitchen cabinets
- Thermofoil shaker style cabinet doors with concealed hinges
- Large entertainment cabinet wall unit with space for an optional electric fireplace
 Premium laminate kitchen counter with
- laminate front edging


 Flex-tile decorative backsplash in kitchen
- and bathrooms
- Roller glide-out metal drawer box hardware
- Durable maintenance friendly woodgrain patterned vinyl flooring throughout
- White 2-panel interior doors with satin stainless lever door hardware
- Nightstands in master bedroom
- Built-in chest of drawers in master bedroom (most floorplans)
- Overhead cabinets above bed in master bedroom (most floorplans)
- Wardrobe storage in second and third bedrooms
- Large wardrobe closet with mirrored sliders or walk-in closet in master bedroom
- Ceiling crown mouldings throughout with casing on windows and doors
- Custom designer drapery valances on removable rods
- Bunk matt covers in second and third bedrooms
- · Drapery panels at patio door














REFLECTION FEATURES ———







FIND YOUR STYLE

Reflect on all the possibilities when selecting your Northlander Reflection. Featuring 7 floorplans with 3 Designer Décor packages and a wide range of Vinyl Siding colours, you will be sure to enjoy the cottage life you've been dreaming of.

CALM AND QUIET LIVING

Northlander has made it possible for everyone to enjoy the casual cottage lifestyle. Featuring 96" sidewalls and widespread flat ceilings, you'll feel right at home in this open concept living space.

REFRESH AND RENEW

All of Northlander's Reflection Series feature a 3-piece bath with mirrored medicine cabinet and chrome towel bar. Included is an easy-to-clean fibreglass tub/shower with Designer Valance or opt to upgrade to a one-piece shower with glass doors if you prefer.

PACK YOUR BAGS

When purchasing your Northlander Reflection rest assured, we've got you covered. Kitchen appliances, furnishing and linens are all included. Just pack up your car with groceries and your weekend bag, and you will be ready to relax and enjoy the family fun.

REFLECTION FLOORPLANS ——— NORTHLANDER INDUSTRIES 2023 / 2024



REDKEY

23-4952-1 | 36' x 12'

1bedroom

La 1bathroom

432 sq. ft.



*Sectional Optional in 23-4952-1 Only





23-4953-2 | 38' x 12'

2 bedroom

1bathroom

456 sq. ft.



RIDGEVILLE

23-4954-2 | 38' x 12'

2 bedroom

La lbathroom

456 sq. ft.



RILEY

23-4955-3 | 38' x 12'

3 bedroom

La 1bathroom

456 sq. ft.



RUSSELTON

23-4967-2 | 38' x 12' Addition 16' x 12'

2 bedroom

1bathroom

456 sq. ft.

+ Addition 192 sq. ft.



RICHLAND

23-4968-3 | 38' x 12' Addition 16' x 12'

3 bedroom

lbathroom

456 sq. ft.

+ Addition 192 sq. ft.



RALLY

23-4966-2 | 38' x 12' Addition 16' x 12'

2 bedroom

La 1bathroom

456 sq. ft.

+ Addition 192 sq. ft.

REFLECTION

SPECIFICATIONS

FRAMES AND FLOORS

- Heavy-duty steel frame undercarriage with detachable hitch
- Seamless reinforced fibremesh sealtite underbelly between chassis and floor
- · 2" x 6" floor joists on 16" centers
- 5/8" Dri Deck tongue-and-groove subflooring glued and screw-nailed to floor joist
- Heat ducts within insulated floor cavity with 4" x 10" registers
- · 1/2" main gas line with outlet at back end

SIDEWALLS

- · 2" x 3" wall studs on 16" centers
- 96" high sidewalls with unique belt-rail structural stiffeners
- Pre-finished vinyl interior wallboard (Norwich Pearl ONLY)
- · Tyvek exterior building wrap
- · Horizontal exterior vinyl siding
- 12" decorative exterior window shutters on front and door side

ROOF AND CEILING

- · 4/12 roof pitch with overhangs
- Pre-engineered roof trusses on 16" centers (88 lbs. per sq. ft. ground snow load)
- · 7/16" roof sheathing
- · Ice and water shield protection at the eave
- Self-sealing fibreglass asphalt architectural shingles (limited lifetime warranty)
- Vented attic space to eliminate moisture and heat build-up
- Continuous vinyl vented soffit and aluminum fascia
- · Lofty flat ceiling throughout entire unit
- · Pre-textured drywall ceiling panel

PLUMBING

- Heatlink cross-linked polyethylene water lines and fittings
- 16-gallon propane gas/electric direct spark ignition (DSI) fast-recovery water heater
- · Water heater by-pass
- 4.8-litre ultra-low-flush water-saver toilet with insulated tank
- Deluxe one-piece fibreglass tub/shower combination with colour coordinating tub valance

- Vanity with white finish, porcelain top and 2 handle chrome faucet
- · Deluxe white medicine cabinet with mirror
- · Chrome towel bar and tissue holder
- Double compartment 8"-deep stainless steel kitchen sink
- · Chrome single lever faucet in kitchen

ELECTRICAL AND HEATING

- 24-circuit 30 amp hydro panel with 30' plug-in cord
- · Electric smoke detector
- · Safe-T-Alert gas alarm
- Decora-style light switches and receptacles
- Wired and prepared for basement air conditioning
- · 50 cfm bathroom exhaust fan
- Interior GFCI-protected receptacle in bathroom and kitchen
- · 2 Exterior GFCI-protected receptacles
- \cdot $\;$ Exterior coach light at patio door
- 40,000 BTU forced air propane furnace with in-floor ducting, electronic ignition and wall thermostat
- Brushed pewter residential interior light fixtures and Ceiling Fan (Living Room) with LED bulbs and White Recessed Pot Lights in Kitchen
- TV access box in living room & 21-4954-2 bedroom #2
- · USB Receptacle in Kitchen

WINDOWS AND DOORS

- Deluxe vinyl Thermopane single-hung (tiltto-clean) windows with removable screens
- 32" x 80" pre-finished white maintenancefree insulated residential exterior door with large window, and heavy-duty aluminum selfstoring storm door
- White vinyl 60" x 80" Thermopane patio door with screen

INSULATION

- Ceilings: R-12 Owens Corning pink fibreglass batt insulation
- Walls: R-8 Owens Corning pink fibreglass batt insulation
- Floors: R-12 Owens Corning pink fibreglass batt insulation

INTERIOR DÉCOR FINISH


- Eurobox style cabinetry with adjustable shelves, decorative crown moulding and toe kick on all kitchen cabinets
- Thermofoil beveled edge cabinet doors with concealed hinges
- Freestanding entertainment cabinet with space for an optional electric fireplace
- Freestanding entertainment cabinet in 23-4954-2 and 23-4967-2 bedroom #2
- Premium laminate kitchen counter with laminate front edging
- Roller glide-out metal drawer box hardware
- Durable maintenance friendly woodgrain vinyl flooring throughout (960M Texas Oak ONLY)
- White colonial interior doors with satin stainless steel door hardware
- · Floating nightstands in master bedroom
- Overhead cabinets above bed in master bedroom
- Drawers below bunk beds in second and third bedrooms
 Large wardrobe closet with mirrored sliding
- doors in master bedroomCustom designer drapery valances on
- removable rods

 Bunk matt covers in second and third
- · Drapery Rod with Panels at patio door

Note: After Hours trim package with white kitchen & bathroom cabinetry ONLY.

Single Units Include: Stainless appliances, 4 bar stools, sofa & stationary chair in same upholstery (2 chairs in 23-4952-1 or Optional Sectional & 1 Stationary chair in 23-4952-1), coffee table, end table, lamp, Queen Duvet Cover with Skirt and Shams, Bunk Covers in Bedroom 2 & 3.

Units with Additions Include: Stainless appliances, 3 bar stools, 5 pc. dinette set, sofa & stationary chair in same upholstery, coffee table, end table and lamp.







NORTHLANDER WARRANTY

1-Year product warranty, factory to consumer via dealer

5-Year limited warranty for components and performance relating to structural integrity, weather penetration, electrical distribution system, plumbing and heating delivery systems, window and door performance.

All Park Models manufactured by Northlander Industries are constructed in compliance with the stringent standards of the C.S.A.-Z241 Park Model Standard.

ne manufacturer reserves the right to improve or modify the product, without notice or obligation, which may change materials, quipment, specifications or designs. Information contained herein is from the stest data available at the time of printing, thotographs and descriptions may contain one optional extras.

PARTNERSHIP with our suppliers

With over 57 years in the business, we at Northlander have dedicated our time into carefully crafting high-quality Canadian made units, built with the best materials and fabrication techniques to ensure they will stand the test of time, even in the rugged Great Canadian Outdoors.









and Heating Inc.

watercloset.ca



royalbuildingsolutions.com afaforest.com



Proud Distributor to Northlander for over 50 Years glpcanada.com



NORTH STAR









































okaply

A North American Leader in Panel

Processing and Conversion.

Over 40 Years of Service and Quality

okaply.com





























MIDSUMMER MELODY*



Sofa



Chair









Duvet & Bed Skirt Bunkspread & Pillow

Norwich Pearl*

CABINETRY

WALL BOARD

SMOKED CENTURY*







Valance Panels

Valance Panels





White* Urban After

Hours*

FX COUNTERTOP

Ferro Grafite*

VINYL FLOORING

COASTAL ECHO



Sofa






Valance Panels











Silver White Black Shalestone Shalestone* Shalestone Cloud*

STANDARD COUNTERTOP

STONE SPARKS*



Sofa



Chair



Valance



Panels

Panels





Pietra

Grafite



Black Painted Calacatta Marble* Marble

NORTHERN CABIN











Bunkspread & Pillow

Shams

963D 960M 169M Valley Oak Texas Oak* Forest Oak

*Available in Reflection Model. See Note on Page 42 for décor options. Photos in this brochure show optional items, and colours in photos and swatches may vary from actual colours.

Valance

Designed and produced by 180 Marketing $\,$ | www.do180.com

